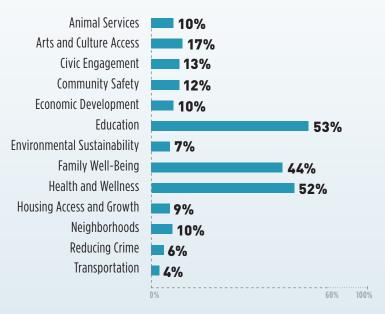
2017 STATE OF THE NONPROFIT SECTOR

Full report released in December

PROGRAM AREAS

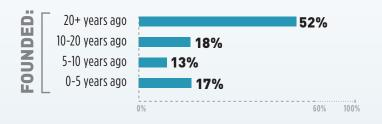


^{*}Organizations report an average of 3 different service issue areas they address



9,927,619

ORGANIZATIONAL CHARACTERISTICS







NUMBER OF NONPROFITS PROVIDING SERVICES

GILLESPIE KERR KENDAL COMAL **BANDERA GUADALUPE** 359 BEXAR **UVALDE MEDINA** WILSON **ATASCOSA** 68 KARNES **FRIO**

COUNTY SERVICE

57%

Of organizations serve 1 county

Of organizations serve between 2-5 counties

Of organizations serve all 13 counties

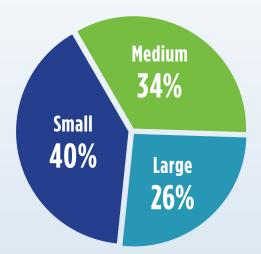
ORGANIZATIONAL SIZE

PERCENTAGE OF ORGANIZATIONS BY SIZE

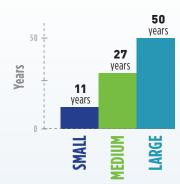
Small: Total Revenue less than \$300,000

Medium: Total Revenue between \$300,000-\$1M

Large: Total Revenue over \$1M

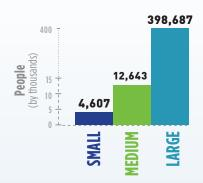


AVERAGE ORG. AGE

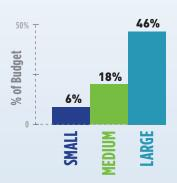




AVERAGE NUMBER OF PEOPLE SERVED



AVERAGE % OF BUDGET FROM GOVERNMENT



UNMET NEEDS







Human resources: leadership, staff, boards, personal training



Better office space, location



NONPROFIT SECTOR VALUES

[Scale: Strongly Disagree (1) --- Strongly Agree(7)]

DISTINCTIVE NATURE OF THE SECTOR: Community building, giving voice to values and interests of clients and communities, acting as alternative to government, incubators of new services

5.96 Large Organizations

5.75 Medium Organizations

5.58 Small Organizations

INDICATORS OF CIVIC HEALTH: Promoting social capital among clients and community, fostering civic engagement, encouraging political participation, advocating for clients in the policy arena

5.76 Large Organizations

5.40 Medium Organizations

5.24 Small Organizations

Made possibe by:





Funding provided by:

